

11mm x 1.4mm BACKLIGHT

AA1114/2YC/CC

YELLOW

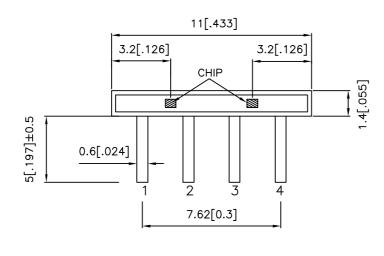
Features

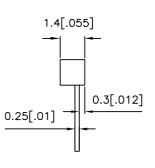
- •LOW POWER CONSUMPTION.
- •IDEAL FOR BACKLIGHTING.
- •RoHS COMPLIANT.

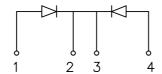
Description

The Yellow source color devices are made with Gallium Arsenide Phosphide on Gallium Phosphide Yellow Light Emitting Diode.

Package Dimensions







Notes

- 1. All dimensions are in millimeters (inches).
- 2. Tolerance is $\pm 0.25 (0.01")$ unless otherwise noted.
- 3. Lead spacing is measured where the leads emerge from the package.
- 4. Specifications are subject to change without notice.

SPEC NO: DSAB2773 APPROVED: J. Lu REV NO: V.3 CHECKED: Allen Liu DATE: MAR/05/2005 DRAWN: B.H.LI PAGE: 1 OF 3 ERP: 1201001463

Kingbright

Selection Guide

Part No.	Dice	Lens Type	Iv (mcd) @ 20mA		Viewing Angle
			Min.	Тур.	201/2
AA1114/2YC/CC	YELLOW (GaAsP/GaP)	WATER CLEAR	4	10	120°

Note:

Electrical / Optical Characteristics at Ta=25°C

Symbol	Parameter	Device	Тур.	Max.	Units	Test Conditions
λpeak	Peak Wavelength	Yellow	590		nm	IF=20mA
λD	Dominant Wavelength	Yellow	588		nm	IF=20mA
Δλ1/2	Spectral Line Half-width	Yellow	35		nm	IF=20mA
С	Capacitance	Yellow	20		pF	VF=0V;f=1MHz
VF	Forward Voltage	Yellow	2.1	2.5	V	IF=20mA
lR	Reverse Current	Yellow		10	uA	VR = 5V

Absolute Maximum Ratings at Ta=25°C

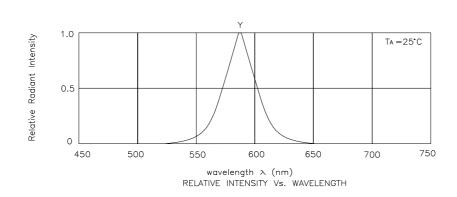
Parameter	Yellow	Units		
Power dissipation	105	mW		
DC Forward Current	30	mA		
Peak Forward Current [1]	140	mA		
Reverse Voltage	5	V		
Operating/Storage Temperature -40°C To +85°C				
Lead Solder Temperature [2]	260°C For 3 Seconds			
Lead Solder Temperature [3]	260°C For 5 Seconds			

- 1. 1/10 Duty Cycle, 0.1ms Pulse Width.
 2. 2mm below package base.
- 3. 5mm below package base.

SPEC NO: DSAB2773 **REV NO: V.3** DATE: MAR/05/2005 PAGE: 2 OF 3 APPROVED: J. Lu **CHECKED: Allen Liu** DRAWN: B.H.LI ERP: 1201001463

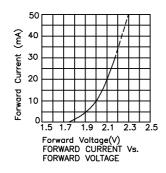
^{1.} θ 1/2 is the angle from optical centerline where the luminous intensity is 1/2 the optical centerline value.

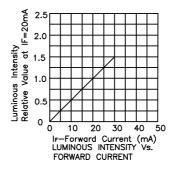
Kingbright

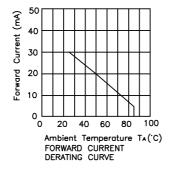


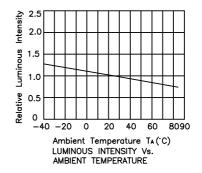
Yellow

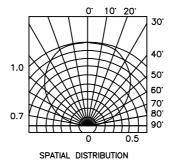
AA1114/2YC/CC











Remarks

If there is sorting requirement (eg. forward voltage, luminous intensity or wavelength), the condition as follows:

- 1. Wavelength: +/-1nm (Test condition is based on the sorting standard).
- 2.Luminous intensity: +/-15% (Test condition is based on the sorting standard).
- 3. Forward voltage: +/-0.1V (Test condition is based on the sorting standard).

 SPEC NO: DSAB2773
 REV NO: V.3
 DATE: MAR/05/2005
 PAGE: 3 OF 3

 APPROVED: J. Lu
 CHECKED: Allen Liu
 DRAWN: B.H.LI
 ERP: 1201001463